



New Strategic Focus on Gold

Virtual Investor Event - Commodities Outlook Key Drivers for 2025

11 DECEMBER 2024

Important Notice and Disclaimer



This presentation has been prepared by WIN Metals Limited ("WIN" or the "Company") to assist in informing interested parties about the Company. It should not be considered as an offer or invitation to subscribe for or purchase any securities in the Company or as an inducement to make an offer or invitation with respect to securities in the Company. No agreement to subscribe for securities in the Company will be entered into on the basis of this presentation.

Summary information

This presentation may not be reproduced, redistributed or passed on, directly or indirectly, to any other person, or published, in whole or in part, for any purpose without the prior written approval of WIN Metals Limited . The material contained in this presentation is for information purposes only. This presentation is not an offer or invitation for subscription or purchase of, or a recommendation in relation to, securities in the Company and neither this presentation nor anything contained in it shall form the basis of any contract or commitment.

This presentation may not be distributed or released in the United States. Securities may not be offered or sold in the United States unless such securities are registered under the U.S. Securities Act of 1933, as amended ("U.S. Securities Act") or in a transaction exempt from, or not subject to, the registration requirements of the U.S. Securities Act and any other applicable securities laws. Each institution or person that reviews this presentation will be deemed to represent that each such institution or person is not in the United States. The distribution of this presentation may be restricted by law. Persons who come into possession of this presentation should seek advice and observe any such restrictions. Any failure to comply with such restrictions may constitute a violation of applicable securities laws.

Not financial product advice

Reliance should not be placed on the information or opinions contained in this presentation. This presentation is for information purposes only and is not financial product or investment advice, nor a recommendation to acquire securities in the Company (or any interest in Company securities). It has been prepared without taking into account the objectives, financial situation or needs of individuals. Before making any investment decision, prospective investors should consider the appropriateness of the information having regard to their own objectives, financial situation and needs and seek legal and taxation advice appropriate to their jurisdiction.

Past performance

Past performance information given in this presentation is given for illustrative purposes only and should not be relied upon as an indication of (and gives no guidance as to) future performance.

Forward-looking information

This presentation contains certain forward-looking statements with respect to the operations and business of the Company and certain plans and objectives of the management of the Company. Forward looking statements include those containing such words as "anticipate", "estimates", "forecasts", "should", "could", "may", "intends", "will", "expects", "plans" or similar expressions. Such forward-looking statements are not guarantees of future performance and involve known and unknown risks, uncertainties, assumptions and other important factors, many of which are beyond the control of the Company. It is believed that the expectations reflected in these statements are reasonable but they may be affected by a range of variables and changes in underlying assumptions which could cause actual results or trends to differ materially.

WIN Metals Limited does not make any representation or warranty as to the accuracy of such statements or assumptions.

No liability

This presentation has been prepared by WIN Metals Limited based on information currently available to it. No representation or warranty, express or implied, is made as to the fairness, accuracy, completeness or correctness of the information, opinions and conclusions contained in this presentation. Recipients should carry out their own investigations and analysis of the Company and verify the accuracy, reliability and completeness of the information contained in this presentation or any other form of communication to which the recipient is permitted access in the course of evaluating any investment in the Company. To the maximum extent permitted by law, none of WIN Metals Limited or its subsidiaries or affiliates or the directors, employees, agents, representatives or advisers of any such party, nor any other person accepts any liability for any loss arising from the use of or reliance on this presentation or its contents or otherwise arising in connection with it, including without limitation, any liability arising from fault or negligence on the part of WIN Metals Limited or its subsidiaries or affiliates or the directors, employees, agents, representatives or advisers of any such party.

Financial data

All figures in the presentation are Australian dollars (\$ or A\$) unless stated otherwise. A number of figures, amounts, percentages, estimates, calculations of value and fractions in this presentation are subject to the effect of rounding. Accordingly, the actual calculation of these figures may differ from the figures set out in this presentation.

Photographs and diagrams

Photographs and diagrams in the presentation are for illustration purposes only and should not be interpreted to mean that any person shown in them endorses this presentation or its contents or that the assets shown in them are owned by WIN Metals Limited. Diagrams and maps used in this presentation are illustrative only and may not be drawn to scale. Unless otherwise stated, all data contained in charts, graphs and tables is based on information available as at the date of this presentation.

Compliance Statement

The information in this presentation that relates to estimates of nickel Mineral Resources for the Butchers Creek Project has been extracted from the Company's ASX Announcement titled "Butchers Creek Gold Project MRE and Exploration Results - Amended" dated 11 September 2024.

The information in this presentation that relates to estimates of nickel Mineral Resources for the Mt Edwards Project has been extracted from the Company's ASX Announcement titled "Widgie Townsite Mineral Resource Update" dated 29 January 2024.

The information in this presentation that relates to estimates of lithium Mineral Resources for the Mt Edwards Project has been extracted from the Company's ASX Announcement titled "375% Growth in Faraday-Trainline Lithium Mineral Resource" dated 8 November 2023.

The information in this presentation relating to the Nickel Scoping Study has been extracted from the Company's ASX Announcement of the 7 March 2024 titled "Standalone Mt Edwards Project Scoping Study"

The information in this presentation that relates to exploration and evaluation results for the Mt Edwards Project have been extracted from the Company's previous ASX Announcements as referenced in this Presentation. Copies of these announcements are also available on the Company's website at www.winmetals.com.au

WIN Metals Limited confirms that it is not aware of any new information or data that materially affects the information included in the ASX market announcements, and in the case of estimates of Mineral Resources, that all material assumptions and technical parameters underpinning the estimates in the relevant ASX market announcements continue to apply and have not materially changed. WIN Metals Limited confirms that the form and context in which the Competent Persons' findings are presented have not been materially modified from the relevant ASX market announcements.

WIN METALS

New Gold Asset in Western Australia





High-grade Butchers Creek Gold Project acquisition transformational for WIN shareholders



Uniquely positioned, advanced exploration asset located near existing processing infrastructure



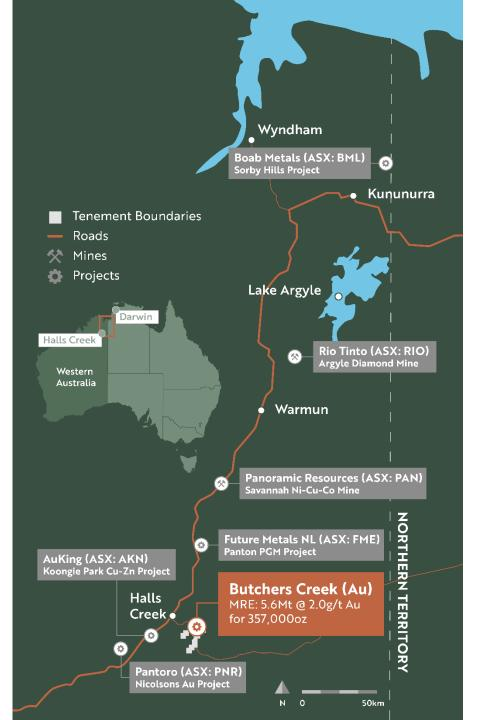
Attractive Butchers Creek acquisition terms equal to A\$8/oz Resource¹ with considerable growth



Heightened portfolio optionality with constant inbound interest for WIN nickel and lithium portfolio

Butchers Creek: Background

- Halls Creek region was the site of the first gold rush in Western Australia mid 1880s.
- Butchers Creek located 30km south-east of Halls Creek in the Kimberley region of Western Australia.
- Accessible via the unsealed Duncan Road that connects the project to the town of Halls Creek and the sealed Great Northern Highway.
- Total gold production from the Butchers Creek open pit from 1995-1997 of 761,000t @ 2.09g/t Au for 52,000oz of gold produced, the operation closed due to low gold price.
- Historic owners conducting exploration drilling include Northern Star (ASX:NST) in 2004 and Meteoric Resources (ASX:MEI) from 2020-2022.



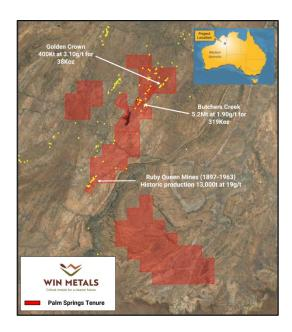
WIN METALS

Butchers Creek Gold Project:

Mineral Resource Overview

Deposit	Resource Classification	Tonnes (Mt)	Gold Grade (g/t)	Contained Gold (oz)
Butchers Creek	Indicated	1.9	2.2	139,000
	Inferred	3.3	1.7	180,000
Sub-total	Indicated + Inferred	5.2	1.9	319,000
Golden Crown	Inferred	0.4	3.1	38,000
Global Resource	Indicated + Inferred	5.6	2.0	357,000

Note: Figures are rounded and reported at 0.8g/t Au cut-off





Previously released drillholes from Butchers Creek included in the Mineral Resource Estimate include¹:

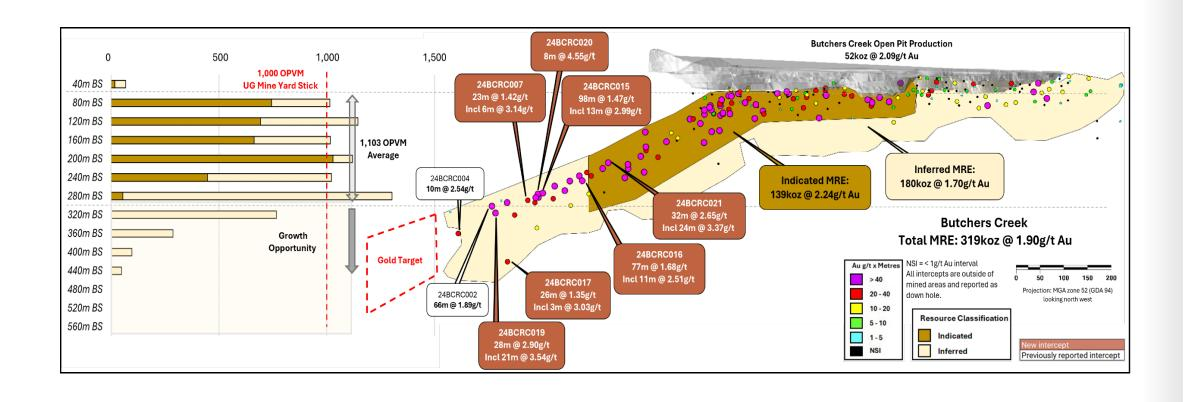
Historic holes beneath the Open Pit:

- 19m @ **8.8g/t Au** in BCR250 (56m)
- 6m @ 13.9 g/t Au in BCRC322 (150m)
- 7m @ **4.2** g/t Au & 8m @ 17.4 g/t Au in BCD230 (49m)
- 6m @ 21.2 g/t Au in BCD230 (60m)
- 38m @ 2.4 g/t Au in BCD336 (170m)
- 17m @ **4.20** g/t Au in BCRC272 (97m)
- 69m @ **4.38g/t Au** (181m) in BCRD467 including 19m @ **7.22/t Au** (204m)
- 56m @ **2.69g/t Au** (181m) in BCDD372 including 18m @ **4.85/t Au** (203m)
- 55m @ **3.21g/t Au** (175m) in BCRD468 including 8m @ **7.56t/Au** (179m)
- 53m @ **2.14g/t Au** (147m) in BCRC466
- 45m @ 2.25g/t Au (259m) in BCRC475 including 5m @ 10.77/t Au (261m)
- 34m @ **2.48g/t Au** (170m) in BCRC470 including 4m @ **7.75/t Au** (170m)
- 21m @ **6.07g/t Au** (264m) in BCRC476 including 2m @ **47.83/t Au** (268m)
- 8m @ 10.41g/t Au (156m) in BCDD373
- 25m @ 2.46g/t Au (283m) & 7m @ 2.50g/t Au (377m) in BCRD480
- 20m @ **2.05g/t Au** (294m in BCRD462)

1 ASX Ann - 11 Sept 2024 "Butchers Creek Gold Project MRE and Exploration Results - Amended".

Butchers Creek Potential: Long Section





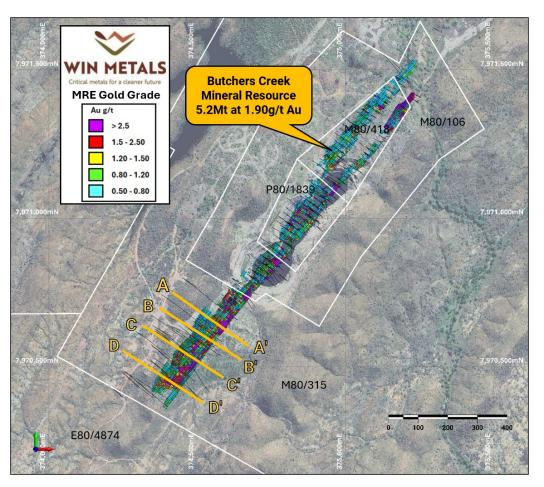
Drilling Completed Delivers High-Grade Results



- Drilling confirms mineralisation remains open down plunge with the potential for significant resource growth.
- Strong coherent zones of gold mineralisation¹ from first
 13 holes reported including:

•	24BCRC002	66m @ 1.89g/t Au from 280m
	Incl.	17m @ 3.10g/t Au

- 24BCRC004 10m @ 2.54g/t Au from 368m
 Incl. 3m @ 5.70g/t Au
- 24BCRC015 98m@1.47g/t Au from251m
 Incl. 13m@2.99g/t Au
- 24BCRC016 77m@1.68g/t Au from 251m
 Incl. 11m@2.51g/t Au
- 24BCRC019 28m@2.9g/t Au from 291m
 Incl. 21m@3.54g/t Au
- 24BCRC020 8m@4.55g/t Au from 293m
- 24BCRC021 32m@2.65g/t Au from 231m
 Incl. 24m@3.37g/t Au
- Further assays to follow.

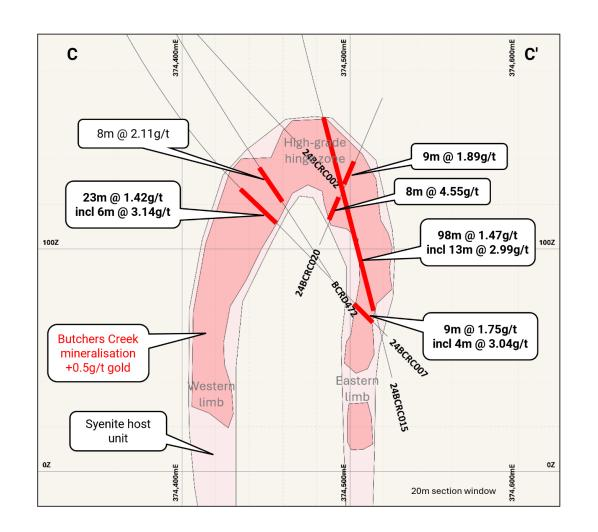


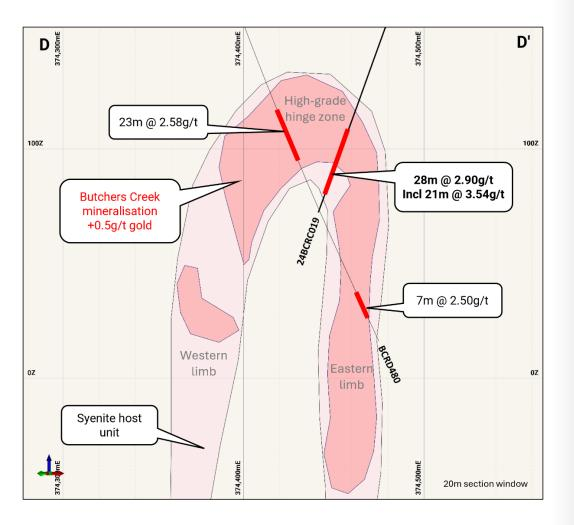
Plan view of Butchers Creek with related drill section lines

¹ASX Ann – 10 December 2024 "Thick High-Grade Gold Intersected in Butchers Creek Infill Drilling".

Butchers Creek Resource Overview



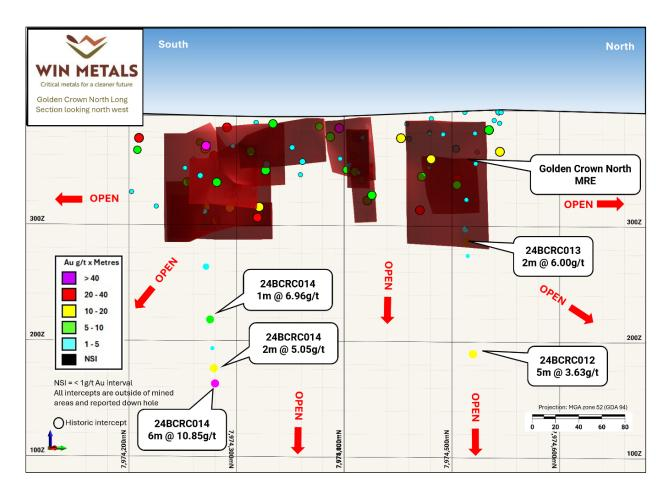




 $^{^1}$ ASX Ann – 10 December 2024 "Thick High-Grade Gold Intersected in Butchers Creek Infill Drilling".

Golden Crown North: Growth Potential is Now Evident





- 100% drilling success rate, all holes intersected high-grade mineralisation.
- Drilling confirms high-grade mineralisation extends 140m below the Golden Crown resource, previously modelled only to 100m depth
- Results demonstrate potential for significant resource growth at Golden Crown.
- Significant results include:
 - 24BCRC014 6m @ 10.85g/t Au from 253m (140m below mineral resource)
 Incl. 3m @ 21.07g/t Au and 2m @ 5.05g/t Au from 240m
 - 24BCRC012 5m @ 3.63g/t Au from 222m (95m below mineral resource) Incl. 2m @ 8.08g/t Au
 - 24BCRC013 **2m @ 6.00g/t Au** from 130m (25m below mineral resource)

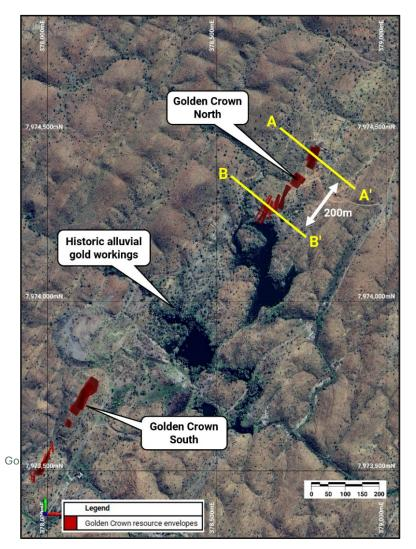
¹ASX Ann - 11 Sept 2024 "Butchers Creek Gold Project MRE and Exploration Results – Amended".

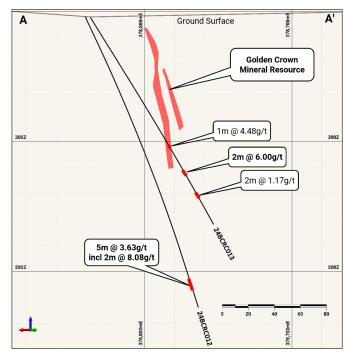
²ASX Ann – 25 Nov 2024 "Golden Crown North Delivers High Grades and Growth Potential"

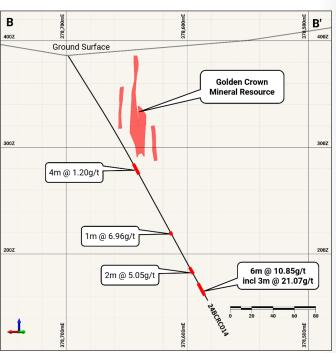
10

High-Grades and Potential Resource Growth

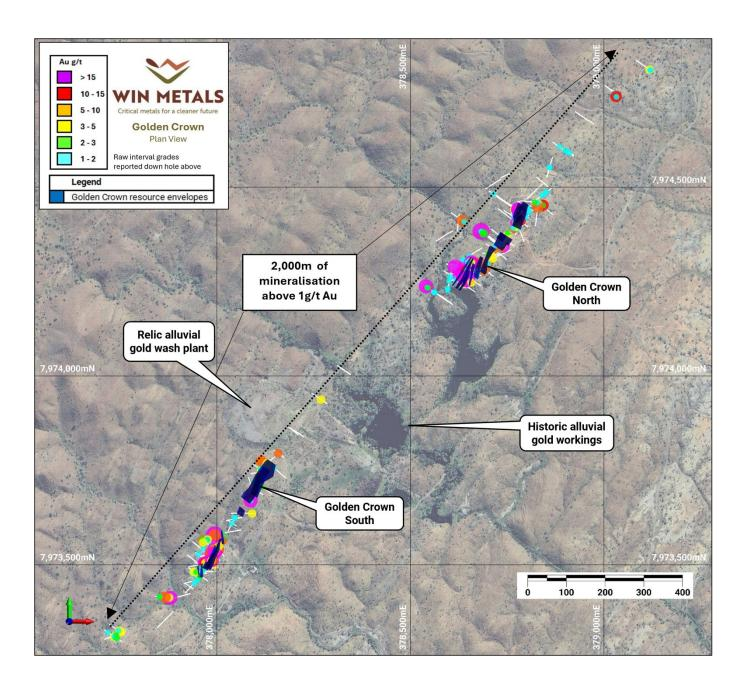








Plan view of Golden Crown with related drill section lines







Nickel & Lithium



Processing Facilities

Roads

Tenement Boundaries

Retaining Optionality and Preserving Latent Value

Nickel and Lithium

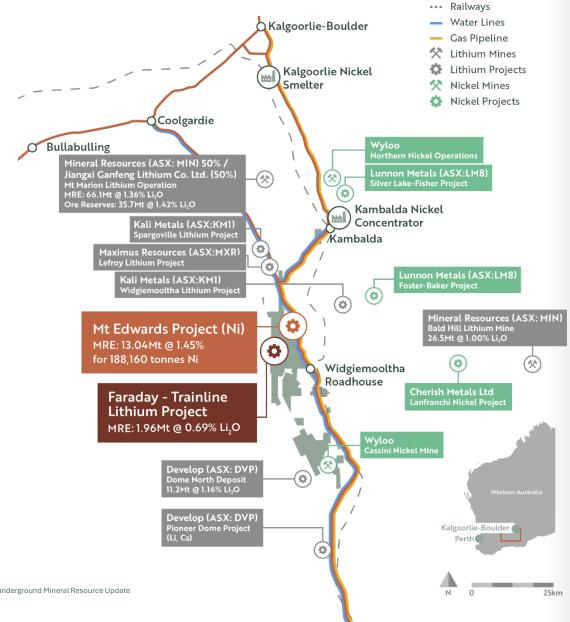
240km² granted mining leases covering the highly prolific Widgiemooltha Dome, with exposure to two critical minerals.

Mt Edwards Nickel Project

Significant resource, upgraded through drilling now subject to Scoping Study contemplating development of standalone concentrator.

Faraday-Trainline Lithium Project

Shovel ready project with upside potential. Potential to provide financial optionality when lithium pricing recovers. Met testing to confirm development pathway.



WIN METALS

Corporate Summary



550.1M

Shares on Issue 27 Nov 2024

\$0.020c

Share Price
10 December 2024

\$11.5M

Market Cap

\$1.5M

Cash¹ 30 Sept 2024 \$3.6M

Raised
31 October 2024

\$855k

R&D 9 December 2024 174.5M

Total Options on Issue

Share Price since Listing (Sept 2021)







Level 4, 220 St Georges Tce, Perth, WA 6000 +61 8 63817250 info@winmetals.com.au

ASX: **WIN**WINMETALS.COM.AU

